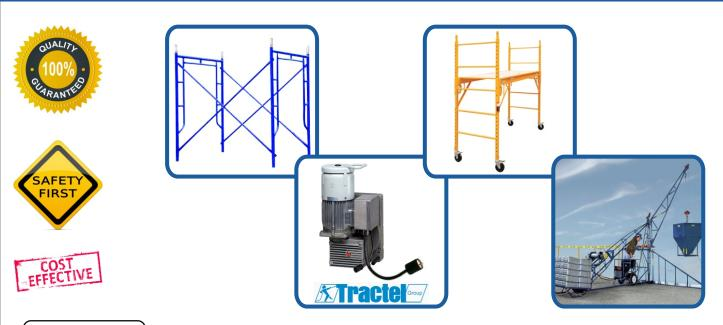


Product Selection Guide





OMEGA SCAFFOLDING SUPPLY INC *Reaching the heights of excellence*

WWW.OMEGASCAFFOLDING.COM

E-Mail :- info@omegascaffolding.com

COMPANY PROFILE

At OMEGA SCAFFOLDING SUPPLY INC. We provide a full range of scaffold and sidewalk bridge sales, engineering, and special services. We work with the top manufacturers to provide the best possible equipment for your job site at competitive prices.

OMEGA SCAFFOLDING SUPPLY'S business model is based on quality products at the lowest prices; we are committed to 100% customer satisfaction through providing the highest quality products and superior services at the lowest possible price.

In our mind, "The Customer is always right"

We always put customers needs first and keep our promises. We accomplish this goal through adequate inventories and dedicated employees.

Because we know you can't always take it with you, Omega Scaffolding can arrange delivery to your home or work site six days a week. We can unload your material quickly and safely.

Whether you're a do-it yourself or a professional contractor, Omega Scaffolding building supply store has the right tool to get the job done! We offer a wide selection of top-quality, brand-name tools. Our tools are well maintained and ready to use, and our knowledgeable associates will show you how to operate them professionally for the best result. *Quality*

The most important part of our manufacturing process is quality control procedures, which are followed through all production stages to ensure a safe and dependable product.

Safety

In our ongoing effort to provide safety, OMEGA is certified to teach scaffolding industry association classes in user hazard awareness, and CPT (competent person training) also the scaffold training, is a long term multilevel training class that takes a layperson all the way to a journeyman scaffold erector.

We wish you continued success in your business. Thank you for your contribution to our success, by giving us the opportunity to serve you. We appreciate your business.

Efficiency

Omega scaffolding is a family owned business. Establishing ourselves in the sales business in the eastern US, Omega brings a very knowledgeable owner with 20 plus years of experience as a user of the scaffolding products into the manufacturing business and we know all of the concerns that a scaffold Dealer or Contractor has to deal with:-

(a) Your Customer's Demands

(b) Quality of Products (d) Relationships.

Over the years we have built solid long lasting relationships that continue with every new account that comes to Omega. as a standing member of the scaffold industry association (SIA), Omega continues to be a leader in the scaffold industry.

Commitment

(c) Competitiveness

While offering competitive prices, Omega Stocks large inventories of scaffold and scaffold accessories also planks at various warehouse locations throughout the United States. In today's demand for equipment we stock for immediate delivery, to better ensure and expedite our freight, we own and operate our vehicles. This enables us to limit your freight expenses and expedite deliveries, so with lower freight cost and on time deliveries Omega saves you time and money. Committed to continuous product development of the highest quality.

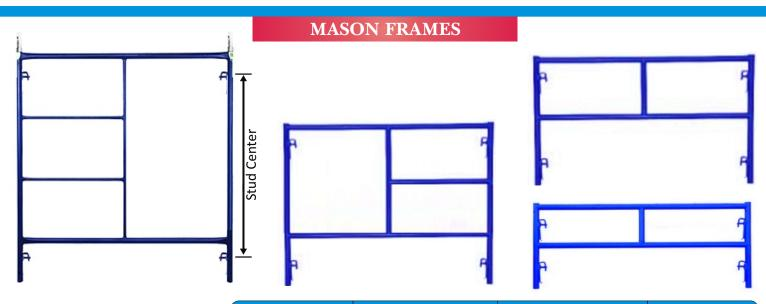
NARROW FRAMES

₽.	1
	Stud Center
	Stud
₽	₽

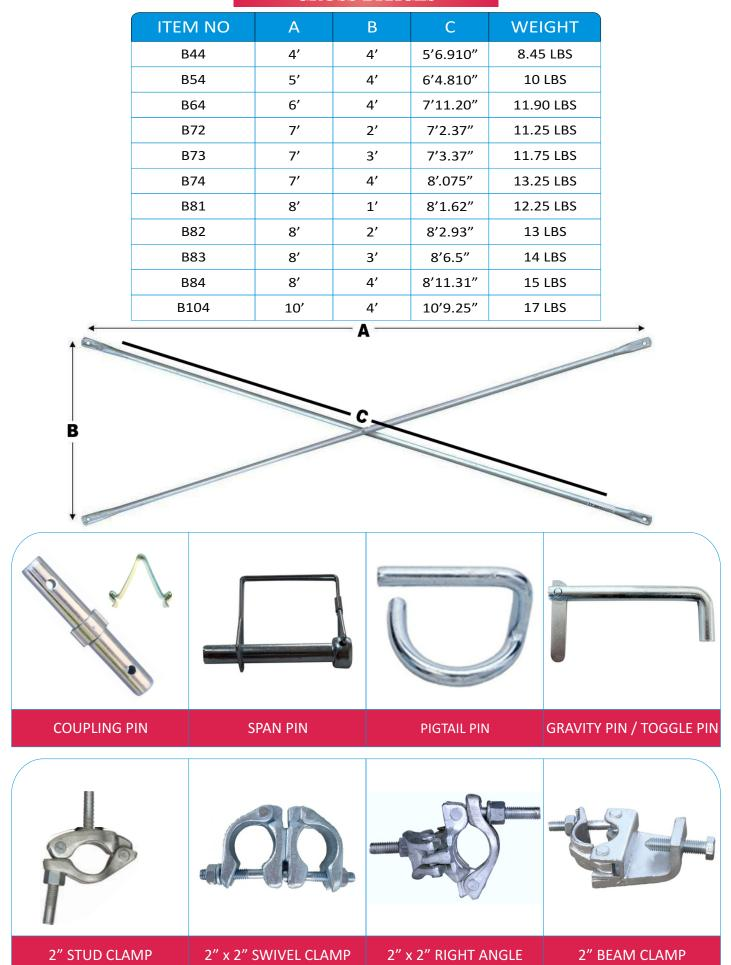
ITEM NO	DESCRIPTION	STUD CENTER	WEIGHT
NF3H-2W	3'H X 2'W	2'	16 LBS
NF5H-2W	5'H X 2'W	4'	25 LBS
NF6H-2W	6'4"H X 2'W	4'	33 LBS
NF6H-3W	6'4"H X 3'W	4'	40 LBS

WALK THROUGH FRAMES

ITEM NO	DESCRIPTION	STUD CENTER	WEIGHT	2
TF6H-3W	6'4"H X 3'W	4'	40 LBS	Center
TF6H-42W	6'4"H X 42"W	4'	43 LBS	Stud
TF6H-5W	6'4"H X 4'W	4'	46 LBS	
TF6H-5W	6'4"H X 5'W	4'	48 LBS	



ITEM NO	DESCRIPTION	STUD CENTER	WEIGHT
MF2	2'H X 5'W	1'	24 LBS
MF3	3'H X 5'W	2'	27 LBS
MF4	4'H X 5'W	3'	34 LBS
MF5	5'H X 5'W	4'	37 LBS
MF6	6'4"H X 5'W	4'	43 LBS



2

CROSS BRACES

OSHA PLANKS



ITEM NO	DESCRIPTION
OSHA 10	OSHA PLANK 2" X 10" X 10'
OSHA 12	OSHA PLANK 2" X 10" X 12'

PLYWOOD PLANKS



ITEM NO	DESCRIPTION	WEIGHT	LOADING WEIGHT
PL 7	PLYWOOD DECK 7' X 19"	31.96 LBS	75 LBS / SQFT
PL 8	PLYWOOD DECK 8' X 19"	36.00 LBS	75 LBS / SQFT
PL 10	PLYWOOD DECK 10' X 19"	44.09 LBS	75 LBS / SQFT

ALUMINUM PLANKS



ITEM NO	DESCRIPTION	WEIGHT	LOADING WEIGHT
AL 7	ALUMINUM DECK 7' X 19"	30.86 LBS	75 LBS / SQFT
AL 8	ALUMINUM DECK 8' X 19"	33.00 LBS	75 LBS / SQFT
AL 10	ALUMINUM DECK 10' X 19"	37.48 LBS	75 LBS / SQFT







r	ITEM NO	DESCRIPTION	WEIGHT
J	SJ	24" SCREW JACK	12 LBS
F	SSJ	24" SOCKET SCREW JACK	11 LBS
	WT	3', 4', 6' WALL TIE	
	GP	GUARDRAIL POST	
-	FBP	FIX BASE PLATE	2.300LBS
	SBP	SWIVEL BASE PLATE	2.900LBS
		-	

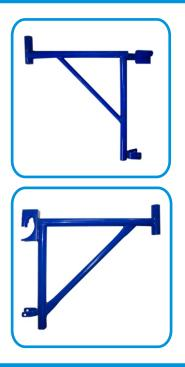
SCREW JACKS & BASE PLATE

4



ITEM NO	DESCRIPTION
CSW8	8" HEAVY DUTY CASTER
CSW5	5" HEAVY DUTY CASTER
CSW4	4" HEAVY DUTY CASTER
CSW3	3" HEAVY DUTY CASTER

CASTER WHEELS

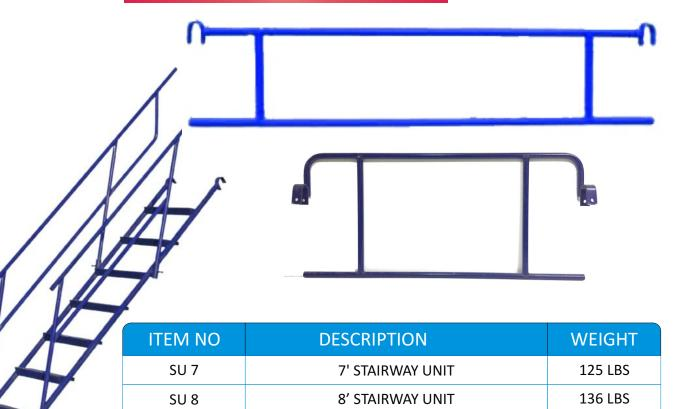


Contractory

ITEM NO	DESCRIPTION	WEIGHT
SB 12	12" SIDE BRACKET	6 LBS
SB 20	20" SIDE BRACKET	9 LBS
SB 30	30" SIDE BRACKET	14 LBS
SB 40	40" SIDE BRACKET	19 LBS
SB 50	50" SIDE BRACKET	24 LBS
SB 60	60" SIDE BRACKET	30 LBS
EB 20	20" END BRACKET	9 LBS
EB 30	30" END BRACKET	14 LBS

SIDE & END BRACKETS

STAIRWAY UNIT & END GATE



8' END GUARD

5' & 3' END GATE

LADDER	

	ITEM NO	DESCRIPTION
	AC6	6' ACCESS LADDER WITH BRACKET
	STEP LADDER	6', 7', 8', 10', 12' STEP LADDER
	5020	FIBERGLASS EXTENSION LADDER 20'
	5024	FIBERGLASS EXTENSION LADDER 24'
	5032	FIBERGLASS EXTENSION LADDER 32'
	5036	FIBERGLASS EXTENSION LADDER 36'
	5040	FIBERGLASS EXTENSION LADDER 40'
		5

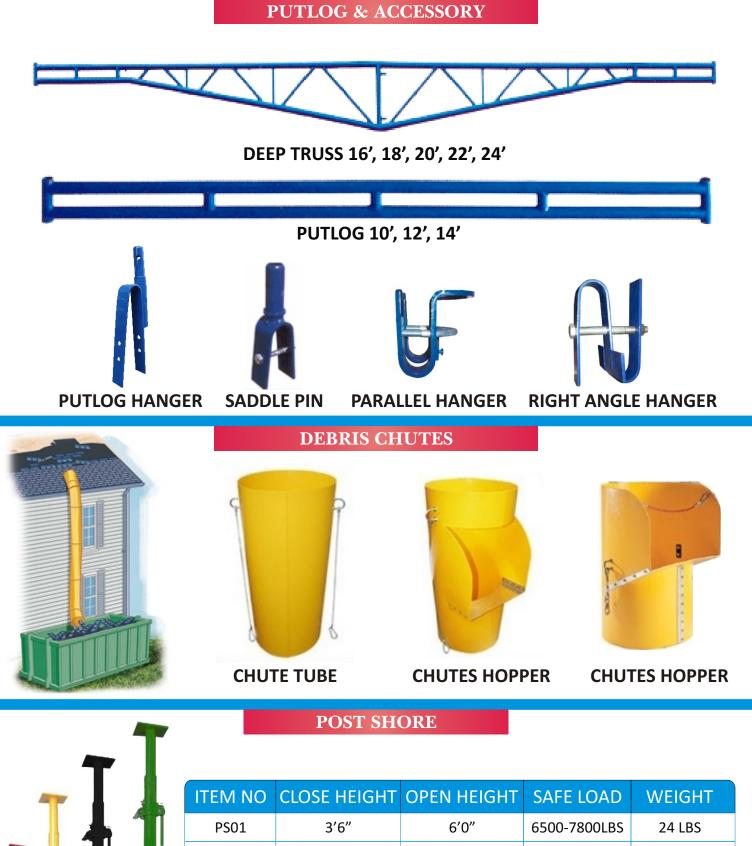
EG8

EG5



25LBS

12LBS



ITEM NO	CLOSE HEIGHT	OPEN HEIGHT	SAFE LOAD	WEIGHT
PS01	3'6"	6'0"	6500-7800LBS	24 LBS
PS02	5'6″	8'0"	6300-7500LBS	32 LBS
PS03	6'6"	11'0"	5600-6700LBS	41 LBS
PS04	8'6"	13'0"	6700-7900LBS	57 LBS
PS05	10'6"	16'0"	5700-6200LBS	68 LBS

6

PS02 PS03

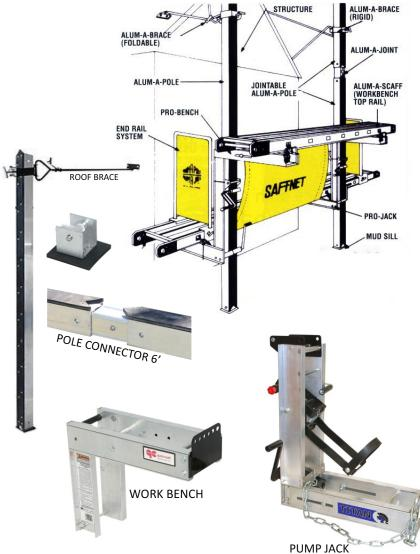
PS04

PS05

PUMP JACK SYSTEM

DESCRIPTION	
POLE 6'	
POLE 12'	
POLE 24'	
POLE CONNECTOR 6'	
ROOF BRACE	
WORK BENCH	
PUMP JACK	
MUD SILL	
PLATFORM 12" X 12'	
PLATFORM 12" X 16'	
PLATFORM 12" X 20'	
PLATFORM 12" X 24'	






MULTI FUNCTION SCAFFOLD / BAKER SCAFFOLD





SHORING FRAMES



ITEM NO	DESCRIPTION	STUD CENTER	WEIGHT
SF6H-4W	6'H X 4'W	4'	64 LBS
SF5H-4W	5'H X 4'W	4'	53 LBS
SF4H-4W	4'H X 4'W	3'	47 LBS
SF3H-4W	3'H X 4'W	2'	45 LBS
SF6H-2W	6'H X 2'W	4'	55 LBS
SF5H-2W	5'H X 2'W	4'	43 LBS

ANGLE IRON SHORING CROSS BRACES



ITEM NO	DESCRIPTION	WEIGHT
DHA 4	DOUBLE HOLE ANGLE CROSS BAR 4 X 3 X 4	9.70 LBS
DHA 5	DOUBLE HOLE ANGLE CROSS BAR 5 X 3 X 4	11.24 LBS
DHA 6	DOUBLE HOLE ANGLE CROSS BAR 6 X 3 X 4	6.0 LBS
DHA 7	DOUBLE HOLE ANGLE CROSS BAR 7 X 3 X 4	6.5 LBS
DHA 8	DOUBLE HOLE ANGLE CROSS BAR 8 X 3 X 4	7.2 LBS

8



SHORING ACCESSORIES



 \bigcirc

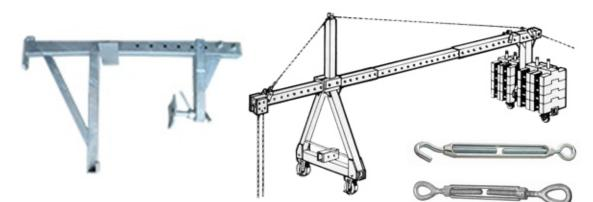
MODULAR PLATFORM



ALUMINUM PLATFORM & ROPE SCAFFOLD ACCESSORIES









5/16" WIRE ROPE

MODULAR END GATE



STANDARD END STIRRUP



16" 18" 20" 22" 24" 30" FLAMECUT C HOOK





STIRRUP D





ALUMINUM FLAT TOE BAR RAILING & C TYPE TOE BAR



FIST GRIP, THIMBLE







(11

5/8" & 3/4" SHACKLE

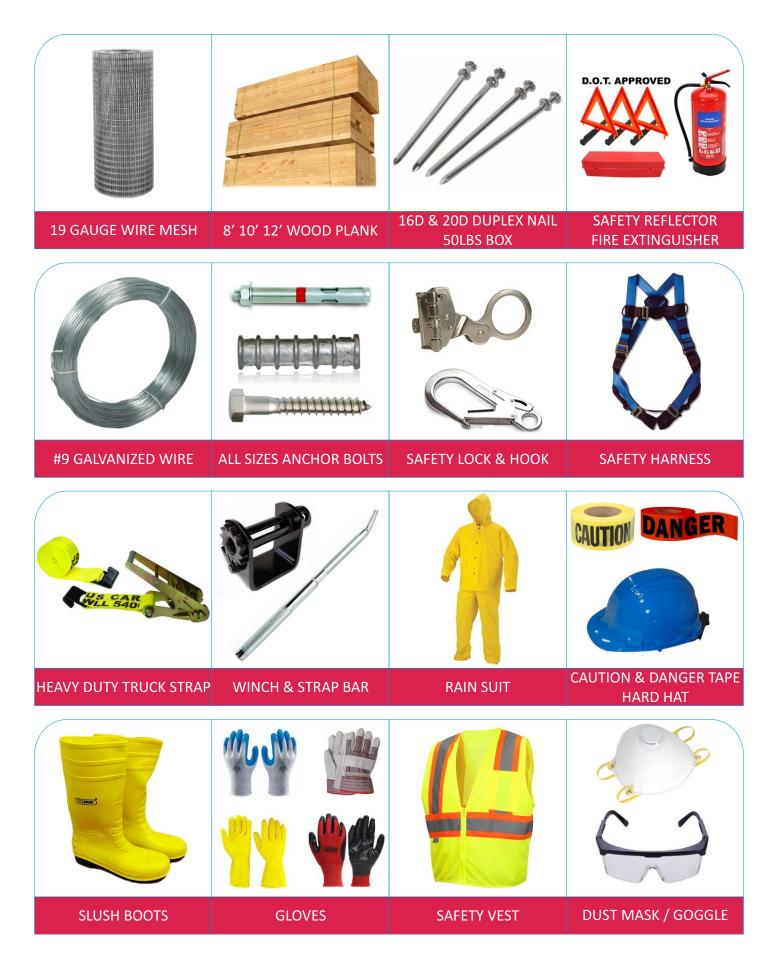
WALL ROLLER BUMPER

SIDEWALK BRIDGE MATERIAL



(12)

SAFETY EQUIPMENT



(13)



WEIGHT BRACKET

SUSPENSION BRACKET

MATERIAL BASKET

MORTAR TUB



14

TOOLS & ELECTRICAL




(15)




			•
FIRE RETARDANT SCAFFOLD SHEET 10MIL THICKNESS 8'6" X 100' 7'6" X 100'	DEBRIS NETTING SIZE 150' X 8' WHITE, BLACK & ORANGE COLORS FIRE RETARDANT	CLEAR PLASTIC 10' X 25' 3 Mil 10' X 100' 4 Mil 20' X 100' 4 Mil	BLUE TARP 8' X 10' 10' X 20' 20' X 20' 20' X 30' 30' X 40' 40' X 40' 40' X 60' 50' X 100'

MISCELLANEOUS



16

MISCELLANEOUS



(17)









[**racte**]





OMEGA SCAFFOLDING SUPPLY

Yard:- 95-09 150 Street, Jamaica NY 11435

Office:- 148-23 94 Ave, Jamaica NY 11435

TEL 718-523-8700 FAX 718-523-8704

www.omegascaffolding.com

info@omegascaffolding.com

sales@omegascaffolding.com

singh@omegascaffolding.com







www.twitter.com/omegascaffoldin

Facebook.com/omegascaffoldingsupply

 $\widehat{}$

hank You

